

## Inhalt

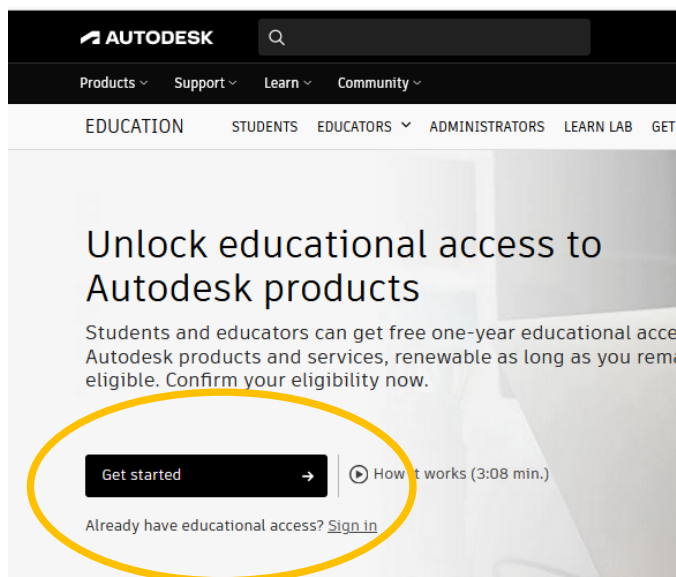
1.	Systemanforderungen für AutoCAD 2023.....	2
2.	Autodesk Account erstellen .....	2
3.	Schulbesuchs- Bestätigung hochladen .....	6
4.	Produkt wählen .....	9
5.	„Sign in“ your account.....	10
6.	Produkt auswählen „get product“.....	11
7.	Produkt installieren .....	11
8.	AutoCAD anmelden .....	11
9.	Autodesk Account Überblick .....	12

## 1. Systemanforderungen für AutoCAD 2023

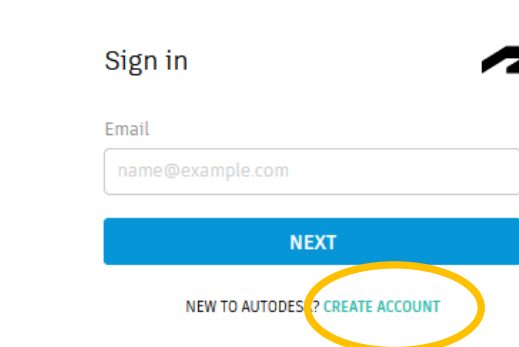
- Operating System: 64-bit Windows 11 or 10 version 1809 or above
- Processor: 2.5 GHz (3+ GHz recommended), ARM processors not supported
- Memory: 8 GB (16GB recommended)
- Disk space: 10.0 GB
- Display: 1920 x 1080 resolution with True Color

## 2. Autodesk Account erstellen

<https://www.autodesk.com/education/edu-software/overview?sorting=featured&filters=individual>



=> „Get started“ klicken...



=> Create account

### Get Educational Access

Create an account or sign in. Then confirm your eligibility for educational access to Autodesk software and services.

Country, Territory, or Region of educational institution

Country, Territory, or Region

Educational role

[WHAT'S THIS ?](#)

Educational role

Institution Type

Institution Type

NEXT

ALREADY HAVE AN ACCOUNT? [SIGN IN](#)

### Get Educational Access

Create an account or sign in. Then confirm your eligibility for educational access to Autodesk software and services.

Country, Territory, or Region of educational institution

Austria

Educational role

[WHAT'S THIS ?](#)

Student

Institution Type

High School/Secondary

Date of Birth

January

1

2008

NEXT

ALREADY HAVE AN ACCOUNT? [SIGN IN](#)

### Create account

First name

Emil

Last name

Ladner

Email

uebergabe.001@gmail.com



Confirm email

uebergabe.001@gmail.com



Password

••••••••••••••••

☒ I agree to the [Autodesk Terms of Use](#) and to the use of my personal information in accordance with the [Privacy Statement](#) (including cross-border transfers as described in the statement).

CREATE ACCOUNT

ALREADY HAVE AN ACCOUNT? [SIGN IN](#)

To learn more about our [EDUCATION SPECIAL TERMS](#) and information about the US Family Education Rights and Privacy Act (FERPA), click [HERE](#)

### Überprüfung erforderlich

Wir haben festgestellt, dass Ihre E-Mail-Adresse von uns nicht überprüft wurde. Bitte nehmen Sie sich einen Moment Zeit für die Überprüfung Ihres Kontos. Klicken Sie auf die Schaltfläche unten, um eine E-Mail mit weiteren Anweisungen zu erhalten.

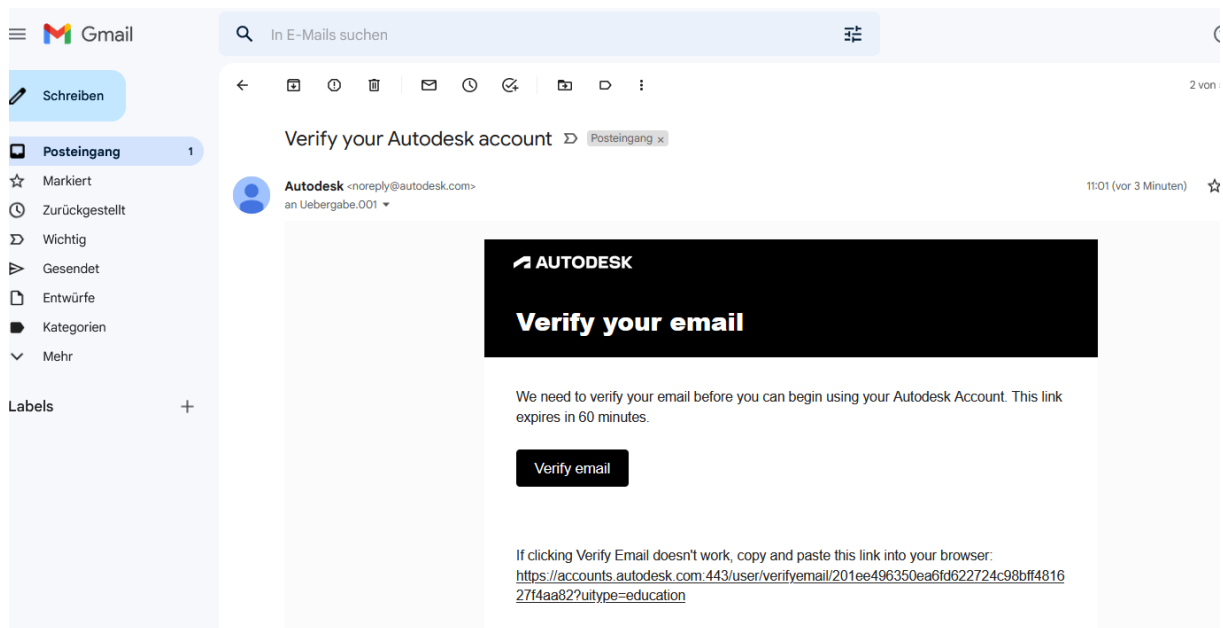
Uebergabe.001@gmail.com



E-MAIL WURDE GEGENDET

ODER BEREITS ÜBERPRÜFT? [WEITER](#)

Probleme mit der Überprüfung?  
[HILFEOPTIONEN EINBLENDEN](#)



### Konto überprüft

Über dieses Konto erhalten Sie Zugriff auf alle Ihre Autodesk-Produkte



FERTIG

← Sie haben es fast geschafft.

Um Ihre Berechtigung für den Zugriff auf Autodesk-Produkte für Bildungseinrichtungen zu bestätigen, benötigen wir nur noch einige Angaben von Ihnen:

Name der Bildungseinrichtung

Höhere Technische Bundeslehranstalt

(Grieskirchen)  
 Höhere Technische Bundeslehranstalt (Imst)  
 Höhere Technische Bundeslehranstalt (Kaindorf)  
 Höhere Technische Bundeslehranstalt (Kapfenberg)  
 Höhere Technische Bundeslehranstalt (Mallnitz)

Können Sie Ihre Bildungseinrichtung nicht finden?

WEITER

← Sie haben es fast geschafft.

Um Ihre Berechtigung für den Zugriff auf Autodesk-Produkte für Bildungseinrichtungen zu bestätigen, benötigen wir nur noch einige Angaben von Ihnen:

Name der Bildungseinrichtung

Höhere Technische Bundeslehranstalt (Imst)

Angemeldet ab

September 2021

Voraussichtliches Abschlussdatum

Juli 2025

WEITER

### Account eingerichtet

Ihr Account wurde aktualisiert, und Sie haben nun Zugriff auf die Autodesk Education Community



WEITER

Vorsicht, Falle! vom 30... Montage Torantrieb / ... LibrettounicoExtraurb... Topfscharnier, Häfele ... Student and Educatio... Costa Georg pysio Thank you for your pu...

**AUTODESK**

Products ▾ Support ▾ Learn ▾ Community ▾

EDUCATION STUDENTS EDUCATORS ▾ ADMINISTRATORS LEARN LAB GET HELP

## Hi Emil,

We still need to confirm your eligibility for educational access to Autodesk products. [Learn more](#) or click Get Started to begin the process.

**GET STARTED** →

Filter by: All products (45) ▾ Platform: Sort by: Featured **A - Z**

**Tinkercad**

Simple 3D design and 3D printing app

Platform:

**Get started** >

**Fusion 360**

Software or Browser Access

Cloud-based CAD, CAM, CAE, and PCB software. Continue for access, then install Fusion 360 (multiple languages available) or run Fusion 360 from [fusion.online.autodesk.com](https://fusion.online.autodesk.com)

Platform:

**Get started** >

**Revit**

Plan, design, construct, and manage buildings with powerful tools for Building Information Modeling.

Platform:

**Get started** >

**Revit**

Revit Generative Design

Note: this product requires Autodesk Revit 2021.

Quickly generate design alternatives based on your goals, constraints, and inputs to give you higher-performing options for data-driven decision making.

Platform:

**Get started** >

### 3. Schulbesuchs- Bestätigung hochladen



Check that your information below is correct, then click [Confirm](#)

All fields must be accurately completed to confirm your eligibility for educational access to Autodesk products. Thank you for helping us provide Autodesk tools for legitimate educational use around the globe.

Email

Uebergabe.001@gmail.com

[Wrong email address? Update address](#)

First name

Emil

Last name

Ladner

Country or region of your educational institution

Austria

Institution type

High School/Secondary

Name of educational institution

Höhere Technische Bundeslehranstalt (Imst)

Date of birth

January

01

2008

**CONFIRM**

[Cancel](#)

Identity services powered by SheerID [SheerID FAQs](#)

[Privacy Statement](#)

Not enrolled or employed at a [Qualified Educational Institution](#)? [View alternate Autodesk software licensing options.](#)



### Additional documentation needed

Please upload a copy of documentation issued to you by your educational institution (e.g. tuition receipt or student ID, employee ID) as proof that you attend, teach or are employed at a qualified educational institution

You have 14 days to upload your documentation

The document must include:

1. Your full legal name (Emil Ladner)  
*Note: The name on the document you submit must match this.*
2. The name of the educational institution at which you are enrolled or employed (Höhere Technische Bundeslehranstalt (Imst))  
*Note: The school name on the document you submit must match this.*
3. A date within the current school term.

Preferred documents include:

- Transcript
- School-issued confirmation letter
- A copy of your student ID (photo ID not required)

Supported file types: JPEG, PDF, PNG, GIF

Drag documents here, or  
browse

NOTE: If your uploaded document is too fuzzy to read, does not show your full and legal name, or shows a name different from the one you used for this Autodesk account, you will not be able to complete the confirmation process. Please do not include any confidential information in the document you upload, such as social security numbers or banking details. Please ensure any sensitive information is blacked out before you upload your document.

SUBMIT

Cancel

Identity services powered by SheerID [SheerID FAQs](#)

### Examples of preferred documents



School Transcript  
Transcript with full name of student, school name, and date



School-issued confirmation letter  
School letterhead with full name of student or faculty member, school name, and date



School ID  
ID badge with full name of student or faculty member, school name, and date, photo not required

Schulbesuchsbestätigung hier hochladen



### Additional documentation needed

Please upload a copy of documentation issued to you by your educational institution (e.g. tuition receipt or student ID, employee ID) as proof that you attend, teach or are employed at a qualified educational institution

You have 14 days to upload your documentation

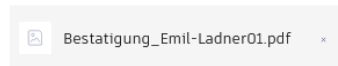
The document must include:

1. Your full legal name (Emil Ladner)  
*Note: The name on the document you submit must match this.*
2. The name of the educational institution at which you are enrolled or employed (Höhere Technische Bundeslehranstalt (Imst))  
*Note: The school name on the document you submit must match this.*
3. A date within the current school term.

Preferred documents include:

- Transcript
- School-issued confirmation letter
- A copy of your student ID (photo ID not required)

Supported file types: JPEG, PDF, PNG, GIF



Drag documents here, or  
browse

NOTE: If your uploaded document is too fuzzy to read, does not show your full and legal name, or shows a name different from the one you used for this Autodesk account, you will not be able to complete the confirmation process. Please do not include any confidential information in the document you upload, such as social security numbers or banking details. Please ensure any sensitive information is blacked out before you upload your document.

**SUBMIT** > Cancel

=> Submit ...

### Examples of preferred documents



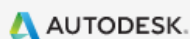
**School Transcript**  
Transcript with full name of student, school name, and date



**School-issued confirmation letter**  
School letterhead with full name of student or faculty member, school name, and date



**School ID**  
ID badge with full name of student or faculty member, school name, and date, photo not required



Thank you

**CLOSE**

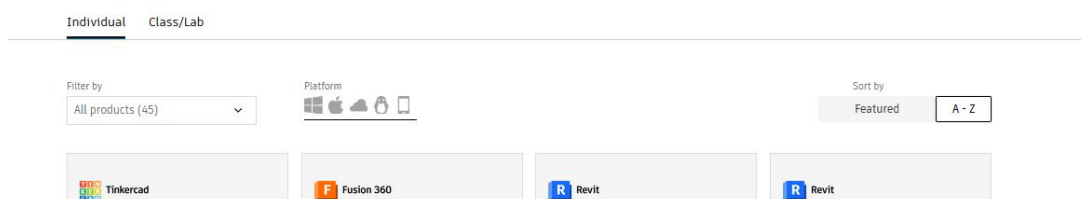
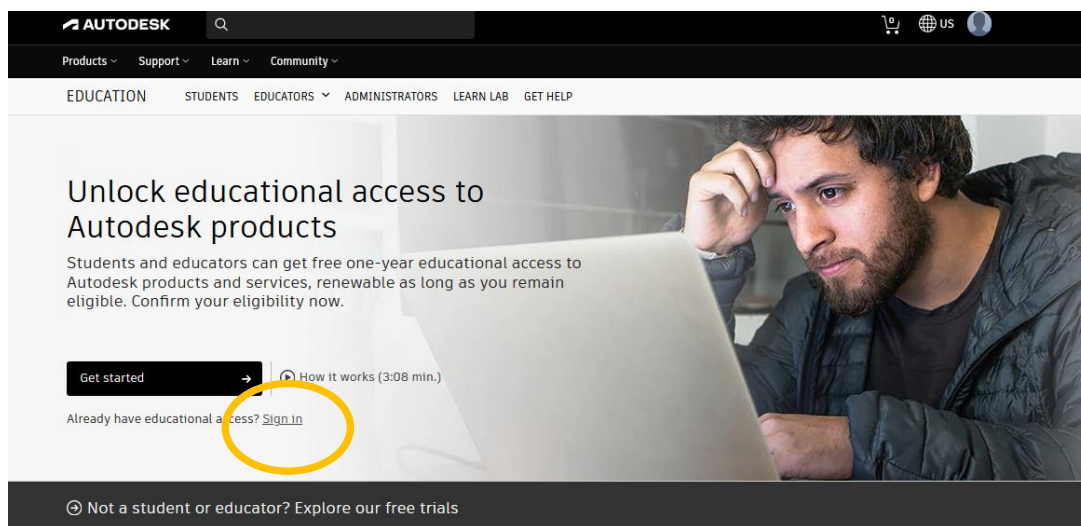
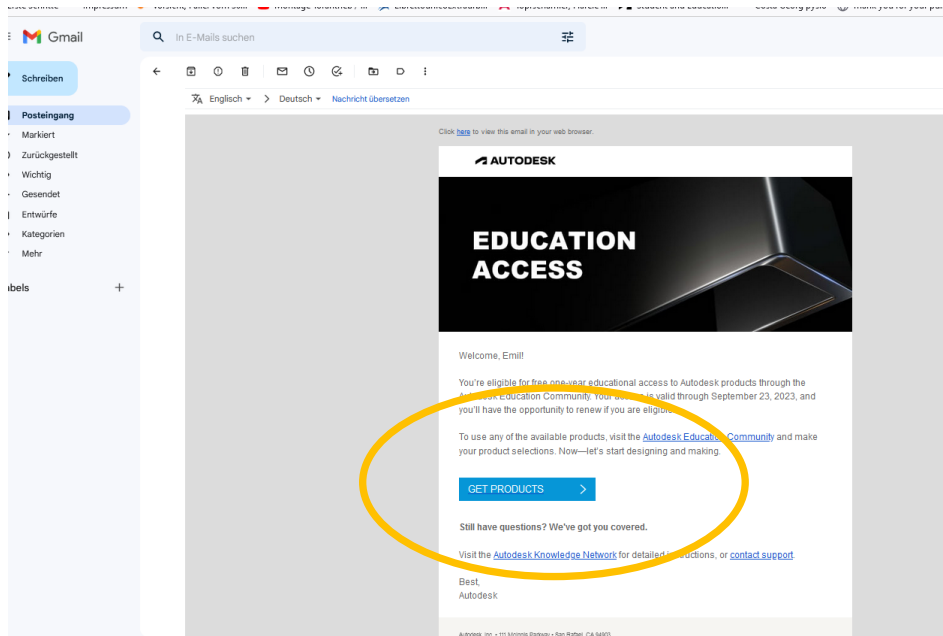
Identity services powered by SheerID [SheerID FAQs](#)

[Privacy Statement](#)



## 4. Produkt wählen

=> Email abfragen und auf „get products“ gehen...




## 5. „Sign in“ your account

### Sign in


Email

**NEXT**

NEW TO AUTODESK? [CREATE ACCOUNT](#)




< Welcome  
uebergabe.001@gmail.com



Password [FORGOT?](#)

**SIGN IN**

☐ Stay signed in



🛒 🌐 US 👤





Products ▾ Support ▾ Learn ▾ Community ▾

EDUCATION STUDENTS EDUCATORS ▾ ADMINISTRATORS LEARN LAB GET HELP


## Hi Emil,

Your educational access to Autodesk products is valid through September 23, 2023. Choose a product below.

Filter by  
All products (45) ▾


Platform  





Sort by  
Featured A - Z




### Tinkercad

Simple 3D design and 3D printing app

Platform: 




**Get product** >




### Fusion 360

Software or Browser Access

Cloud-based CAD, CAM, CAE, and PCB software. Continue for access, then install Fusion 360 (multiple languages available) or run Fusion 360 from [fusion.online.autodesk.com](https://fusion.online.autodesk.com)


Platform:   

**Get product** >




### Revit

Plan, design, construct, and manage buildings with powerful tools for Building Information Modeling.

Platform: 

**Get product** >




### Revit


Revit Generative Design

Note: this product requires Autodesk Revit 2021.


Quickly generate design alternatives based on your goals, constraints, and inputs to give you higher-performing options for data-driven decision making.

Platform: 


**Get product** >




### AutoCAD



### AutoCAD for Mac

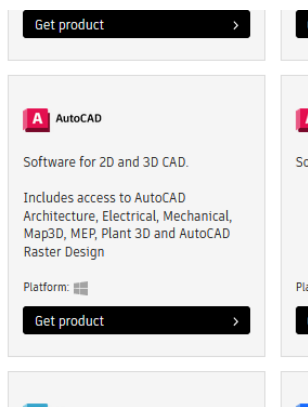


### Inventor Professional

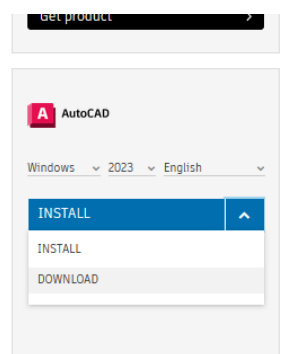
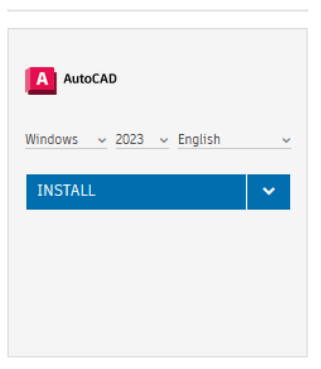


### 3ds Max

## 6. Produkt auswählen „get product“



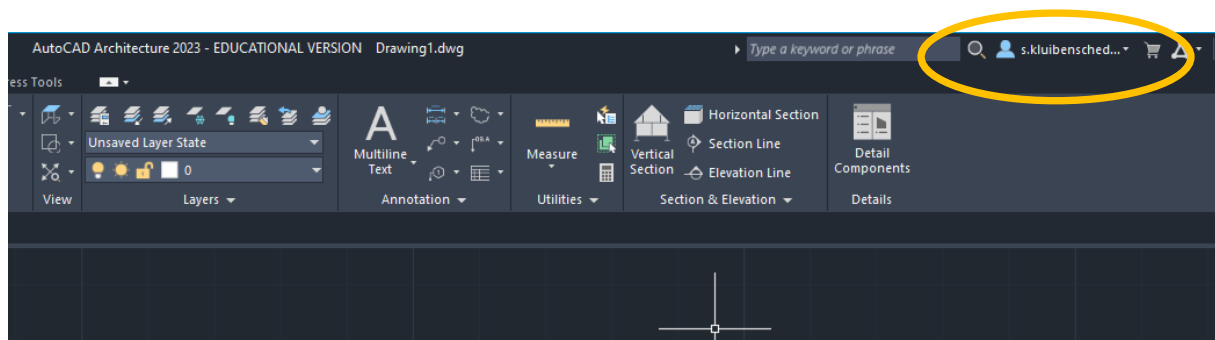
## 7. Produkt installieren



Installieren sofort oder download und dann installieren ...

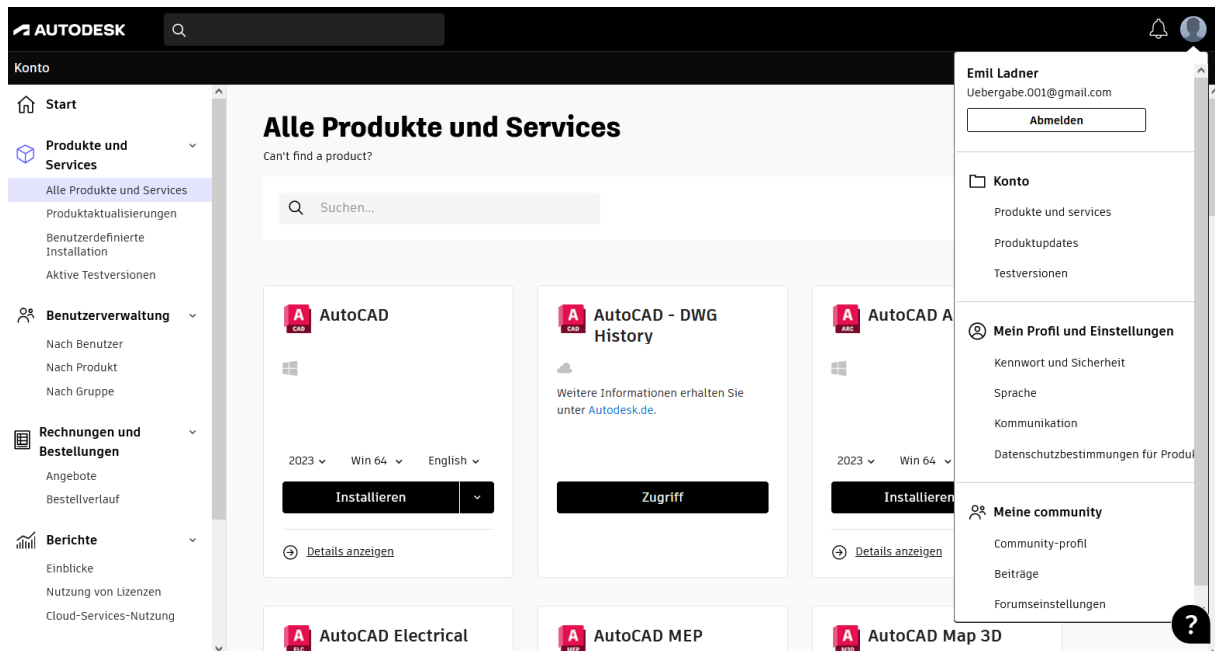
## 8. AutoCAD anmelden

Nicht vergessen: In AutoCAD muss man sich noch einmal anmelden mit den Autodesk Account Daten:



## 9. Autodesk Account Überblick

Einloggen mit den angelegten Kennwörtern:



Im Autodesk Account hast Du eine Übersicht über die Produkte von Autodesk und welche Produkte Du installiert hast.

Alle Produkte können heruntergeladen und installiert werden. Gültigkeit ist immer 1 Jahr (Stand 2022)